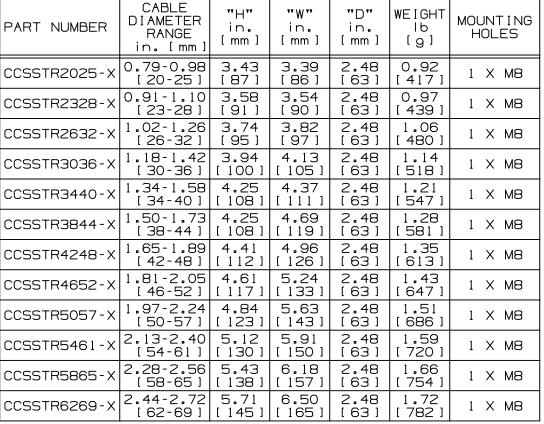
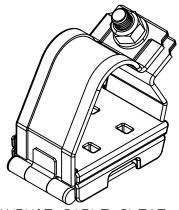
THIS COPY IS PROVIDED ON A RESTRICTED BASIS AND IS NOT TO BE USED IN ANY WAY DETRIMENTAL TO THE INTERESTS OF PANDUIT CORP.

NOTES:

В

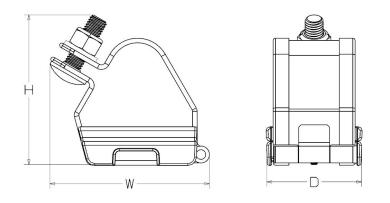
- 1. VISIT OUR ON-LINE CATALOG AT WWW.PANDUIT.COM FOR A LIST OF CURRENT PARTS APPLICABLE FOR USE WITH THIS PRODUCT.
- 2. DIMENSIONS IN [] ARE METRIC.
- 3. ALL MATERIALS AND COMPONENTS USED MEET THE MATERIAL RESTRICTIONS OF ROHS (EUROPEAN DIRECTIVE 2011/65/EU ON THE RESTRICTION OF HAZARDOUS SUBSTANCES) AS PROPOSED BY THE ROHS TECHNICAL ADAPTATION COMMITTE.
- 4. TOP AND BOTTOM CLEAT PARTS ARE 316 STAINLESS STEEL. FASTENERS AND PINS ARE 18-8SS.
- 5. MEETS IEC 61914:2015 SPECIFICATIONS.
- 6. MOUNTING FASTENERS ARE NOT INCLUDED IN THE PACKAGE AND MUST BE PURCHASED SEPARATELY.
- 7. SELECT M8 CARRIAGE BOLT LENGTH SUITABLE FOR THE RUNG
- 8. CABLE CLEAT BRACKET, PART NUMBER CBH##L##-V6, IS SOLD SEPARATELY.
- 9. CONTACT PANDUIT SALES FOR CUSTOMIZED SOLUTIONS.





PANDUIT CABLE CLEAT ASSEMBLY FOR CABLE TREFOIL CONFIGURATIONS

В



STAINI ESS	STEEL	TREFOIL	CARLE	$CIF\Delta T$

CUSTOMER DRAWING

ITEM REVISION NAME		
00017EF	(Z/00	n
DATASET FILE NAME		
00017EKZ	7/00_DC	LANDIIIT
	THIRD ANGLE PROJECTION	- ANDUII

OMER								+		TH1 PR	IRD ANGLE OJECTION		-
CUST	00	10/15/18	ACC	RGRO	GBI	INITIAL RELEASE		MATERIAL 3	16 STAINL	_ESS		DOO17EKZ_D)C
A-SIZE	REV	DATE	BY	СНК	APR	DESCRIPTION	ECN	ACC	7/27/18	RGR0	NONE	SHEET 1 OF 1	SIZE A

TITLE

Α

2

1