45° Angled Wire Caps for TX6A, TX6 PLUS and TX5e Mini-Com® UTP and Shielded Jack Modules

<u>specifications</u>

45° angled wire caps, when mated with compatible UTP or shielded jack modules, shall provide improved cable routing to jacks in confined spaces. Angled wire caps shall terminate 4-pair, 22 - 26 AWG, 100 ohm twisted pair cable and shall use a forward motion termination method to optimize performance by maintaining cable pair geometry while eliminating conductor untwist.

The wire caps shall be color-coded to designate performance category and shall include a universal label coded for T568B wiring schemes.



technical information

Channel and component performance^:	Exceeds channel and component requirements of ANSI/TIA-568.2-D and ISO 11801 standards for the respective Category or Class performance levels at the designated swept frequencies for that Category or Class
IEC compliance^:	Meets IEC 60603-7
RoHS compliance:	Compliant
PoE compliance^:	Meets IEEE 802.3af / 802.3at and 802.3bt type 3 and type 4
UL rated^:	UL 1863 and UL 2043
Operating temperature:	-10°C to 65°C (14°F to 149°F)
Cable and conductor termination range:	Compatible with 22 – 26 AWG solid or stranded cable with conductor insulation diameters of 0.060 in. max. and overall cable O.D. 0.200 in. to 0.330 in
Depth reduction provided:	Allows up to 55% reduction in cable routing depth compared to straight exit wire cap with both allowing proper cable bend radius for 0.275 inch (6.99 mm) diameter cable (0.500" with angled caps vs. 1.100" with straight exit caps)

[^]When mated to compatible UTP and shielded jack modules.

key features and benefits

Americal and the soult	
Angled cable exit:	Large diameter cable can be routed to jacks in tight spaces while maintaining proper bend radius; also can be used on multiple jacks positioned next to each other
Reversible direction design:	Both wire cap versions can be inserted into compatible jacks in either direction, bringing the convenience of needing only two parts to handle up, down, left, or right cable routing needs
Wide compatibility:	Immediate compatibility with Panduit's most common Mini-Com® UTP and shielded jacks
Economical:	Angled wire caps can easily be applied to new or already installed compatible jacks to gain routing advantages without needing to purchase new jacks
Uses enhanced Giga-TX Technology:	Optimizes performance by eliminating conductor untwist and reduces installation time and expense
Consistent termination design:	Similarity in both conductor management and termination method to Panduit's most common straight exit Mini-Com® UTP and shielded jacks; ensures minimal learning curve and fast field terminations
Termination tool available:	TGSJT termination tool functions for both wire cap versions and ensures conductors are fully terminated by utilizing a smooth forward motion without impact on critical internal components for maximum reliability

applications

45° Angled Wire Caps can be used with compatible TX6A, TX6 PLUS and TX5e Mini-Com® UTP and shielded Jack Modules where ever an angled cable exit from the modular jack is desired and in confined jack mounting spaces such as in modular furniture, raceway, and wall outlets with conduit. 45° Angled Wire Caps are especially beneficial for use with Category 6A cabling which is increasingly being

deployed in office and furniture applications, since their angled routing better accommodates the larger diameter and bigger bend radius of Category 6A cable.

45° Angled Wire Caps are also useful in high density rack cabling where they reduce horizontal cabling bulk by as much as 50% and more directly feed cables into pathways for easier cable management.



SPECIFICATION SHEET

45° Angled Wire Caps for Mini-Com ® UTP Jack Modules

Up/Down 45° Angle Caps

TX6A™: CJUDCAPBU-% TX6™PLUS: CJUDCAPIW-% TX5e™: CJUDCAPRD-%

Left/Right 45° Angle Caps

TX6A™: CJLRCAPBU-%
TX6™PLUS: CJLRCAPIW-%
TX5e™: CJLRCAPRD-%

Compatible Mini-Com® UTP Jack

Mini-Com® UTP Jack Modules

 TX6A™:
 CJ6X88TG*

 TX6™PLUS:
 CJ688TG*

 TX5e™:
 CJ5E88TG*

 Mini-Com® Spring Shuttered UTP

Jack Modules

 TX6A™:
 CJH6X88TG*

 TX6™PLUS:
 CJH688TG*

 TX5e™:
 CJH5E88TG*

45° Angled Wire Caps for Mini-Com[®] Shielded Jack Modules

Up/Down 45° Angle Caps

TX6A™: CJSUDCAPBU-X TX6™ PLUS: CJSUDCAPIW-X TX5e™: CJSUDCAPRD-X

Left/Right 45° Angle Caps

TX6A™: CJSLRCAPBU-X TX6™ PLUS: CJSLRCAPIW-X TX5e™: CJSLRCAPRD-X

Compatible Mini-Com® Shielded Jack Modules

Mini-Com® Shielded Jack Modules
TX6A™: CJS6X88TGY
TX6™ PLUS: CJS688TGY
TX5e™: CJS5E88TGY
Mini-Com® Spring Shuttered Shielded

Jack Modules

TX6A™:CJSH6X88TGYTX6™ PLUS:CJSH688TGYTX5e™:CJSH5E88TGY

Tools and Accessories Jack module

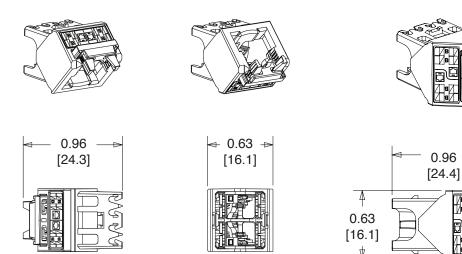
Termination tool: TGSJT **Wire snipping tool:** CWST **Wire stripping tool:** CJAST

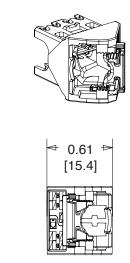
% = Package size (X = 10, C = 100)

* To designate color, add suffix IW (Off White),
El (Electric Ivory), IG (International Gray),
AW (Arctic White), BL (Black), BU (Blue),
RD (Red), YL (Yellow), GR (Green),
OR (Orange,) VL (Violet) or WH (White).

45° Angled Wire Caps for TX6A, TX6 PLUS and TX5e Mini-Com® UTP and Shielded Jack Modules

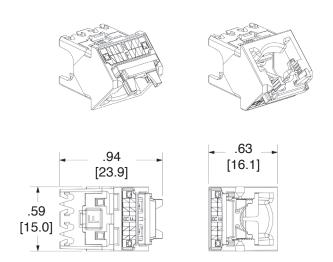
Up/Down 45° UTP TG Wire Cap CJUDCAPBU-%, CJUDCAPIW-%, CJUDCAPRD-% (See Installation Instruction PN610) Left/Right 45° UTP TG Wire Cap CJLRCAPBU-%, CJLRCAPIW-%, CJLRCAPRD-% (See Installation Instruction PN609)

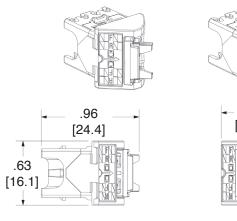


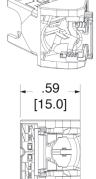


Up/Down 45° Shielded TG Wire Cap CJSUDCAPBU-X, CJSUDCAPIW-X, CJSUDCAPRD-X (See Installation Instruction PN630)

Left/Right 45° Shielded TG Wire Cap CJSLRCAPBU-X, CJSLRCAPIW-X, CJSLRCAPRD-X (See Installation Instruction PN629)

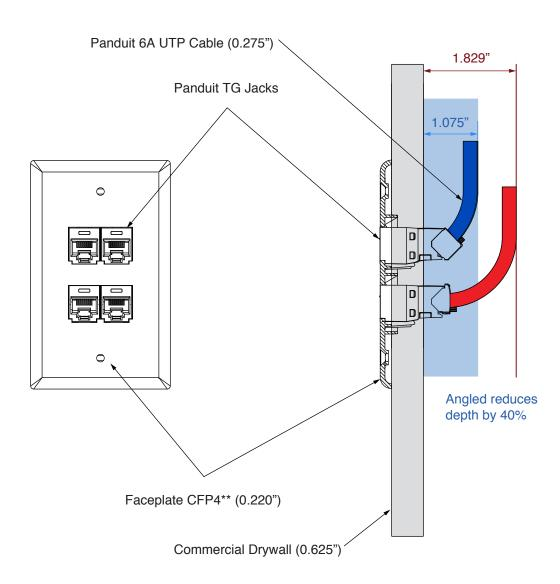






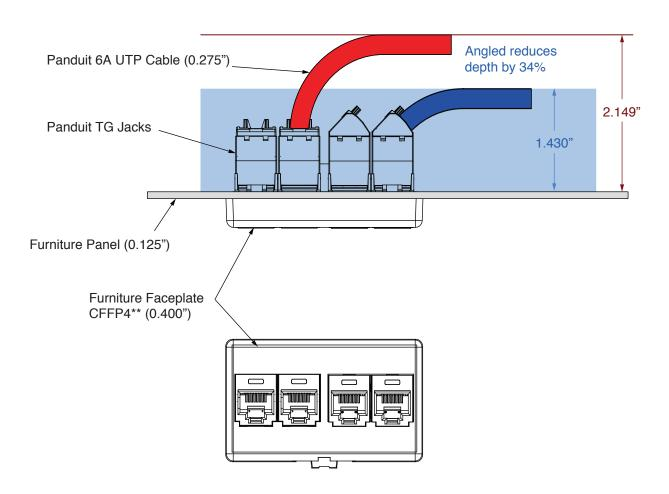
45° Angled Wire Caps for TX6A, TX6 PLUS and TX5e Mini-Com® UTP and Shielded Jack Modules

Panduit Up/Down 45° Angled Wire Caps Space Savings in Typical Wall Outlet Application (UTP Shown, Shielded Similar)



45° Angled Wire Caps for TX6A, TX6 PLUS and TX5e Mini-Com® **UTP and Shielded Jack Modules**

Panduit Left/Right 45° Angled Wire Caps Space Savings in Typical Furniture Application (UTP Shown, Shielded Similar)



WORLDWIDE SUBSIDIARIES AND SALES OFFICES

PANDUIT US/ CANADA

PANDUIT EUROPE LTD. London, UK Phone: 800.777.3300 Phone: 44.20.8601.7200 PANDUIT SINGAPORE PTE. LTD. Republic of Singapore Phone: 65.6305.7575

PANDUIT JAPAN Tokyo, Japan

PANDUIT LATIN AMERICA Guadalajara, Mexico Phone: 81.3.6863.6000 Phone: 52.33.3777.6000

PANDUIT AUSTRALIA PTY. LTD. Victoria, Australia Phone: 61.3.9794.9020

For a copy of Panduit product warranties, log on to www.panduit.com/warranty

