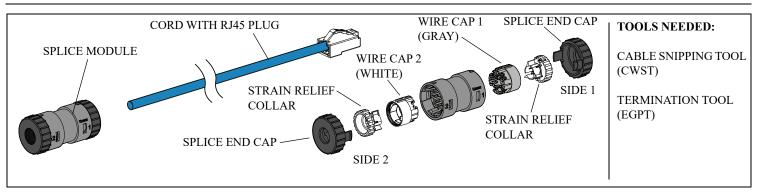


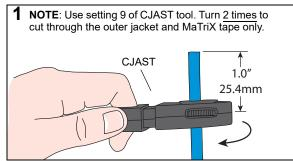
Part Number: FC-ICC/P3MBU, FC-ICC/P3MWH, FC-ICC/Y3M^^, FC-ISC

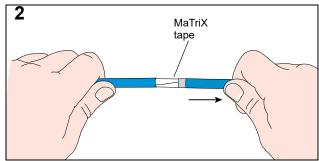
**INSTALLATION INSTRUCTIONS PN652C** © Panduit Corp. 2022

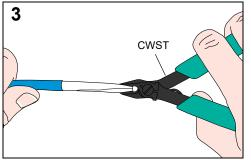


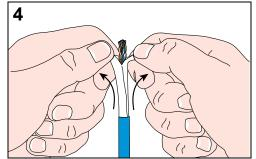
## NOTE:

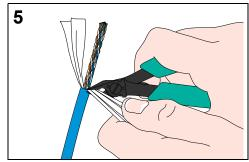
Steps 1-5 show cable preparation method for TX6A Cable with MaTriX Technology, similar for other cables.

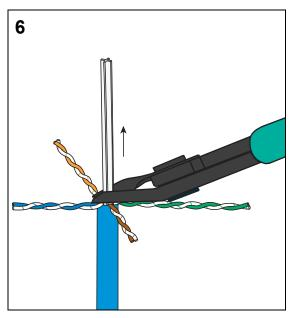


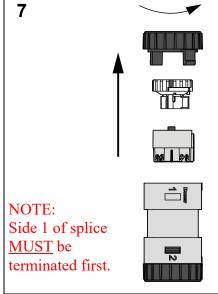


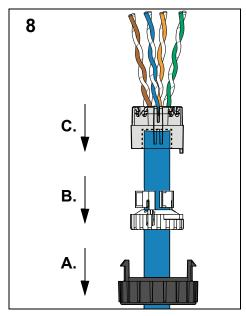




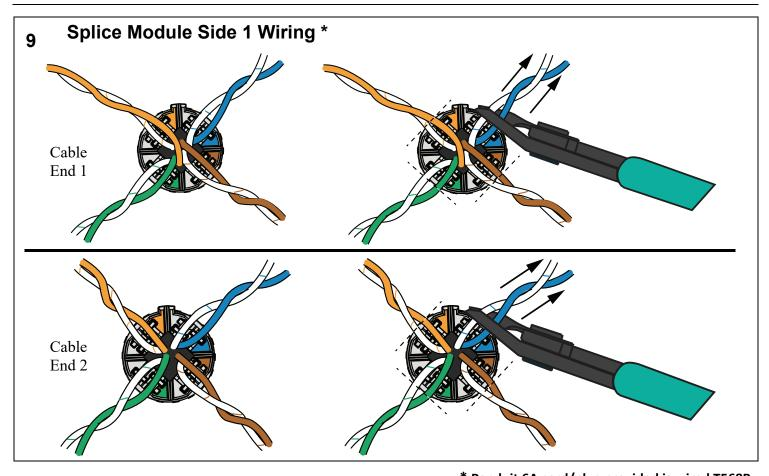








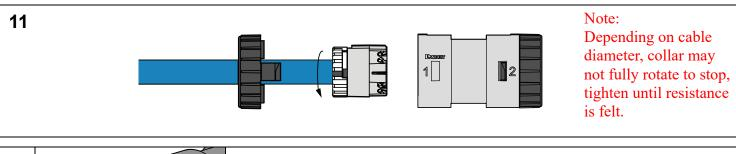
For Technical Support: www.panduit.com

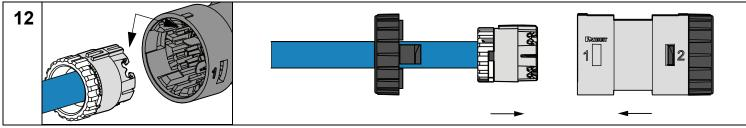


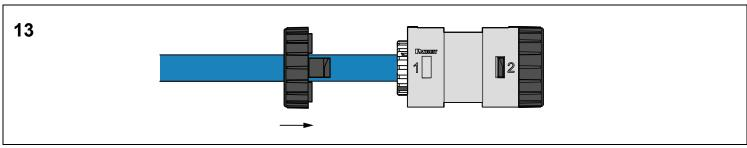
\* Panduit 6A cord/plug provided is wired T568B

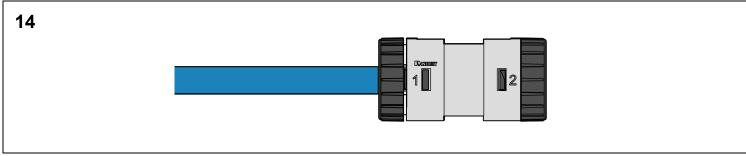
10

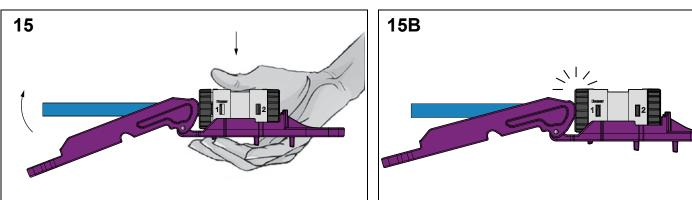
Note: Align (black) marks on the wire cap & the collar.










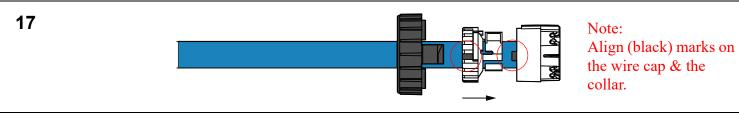


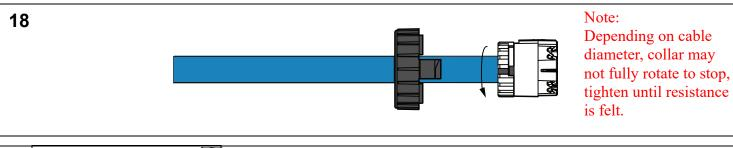
For Technical Support: www.panduit.com

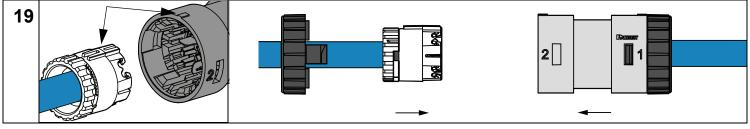


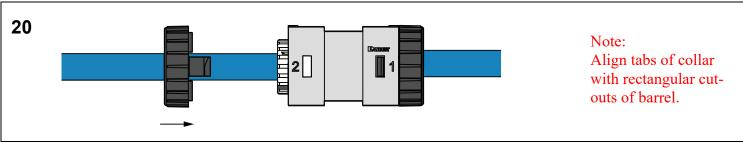


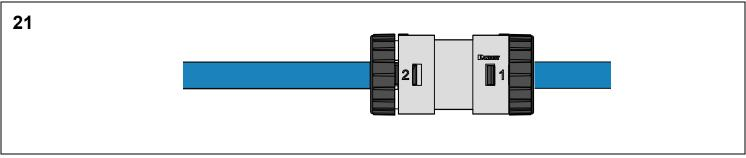
For Technical Support: www.panduit.com

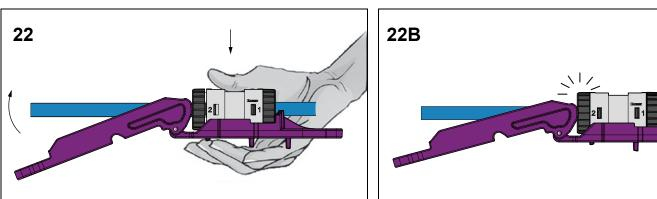




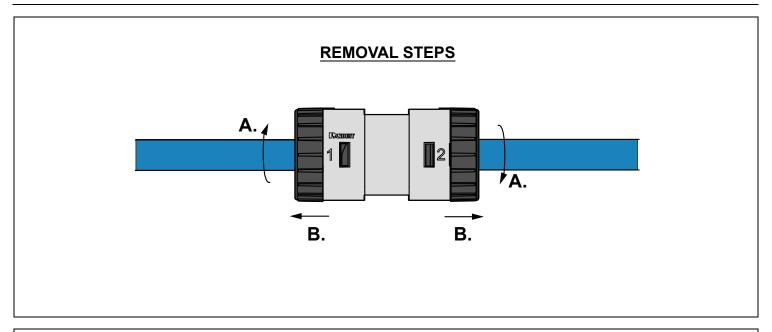


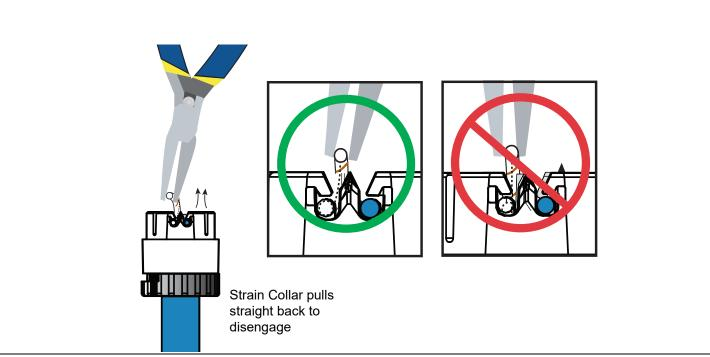






For Technical Support: www.panduit.com





- For specified performance, follow TIA/EIA 568.2-D installation guidelines.
- Splice module can terminate 22-26 AWG solid or stranded IWC data cable with 0.060" (1.52mm) maximum insulated conductor outside diameter.
- Splice module may be re-terminated up to 20 times.
  For technical and performance information, consult Panduit technical support.

## As with all Wiring Accessories, the following statements apply:

- Never install communications wiring during a lightning storm.

  Never install communications wiring in wet locations unless the plug is specifically designed for use in wet locations.
- Never touch uninsulated communications wiring or terminals unless the communication line has been disconnected at the network interface.
- Use caution when installing or modifying communication wiring.



Intertek 5022175 **Conforms to UL** STD 1863. **Certified to CSA** STD C22.2#233

For Instructions in Local Languages and Technical Support:

www.panduit.com



E-mail: techsupport@panduit.com Phone: 866-405-6654