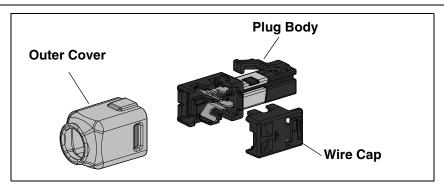


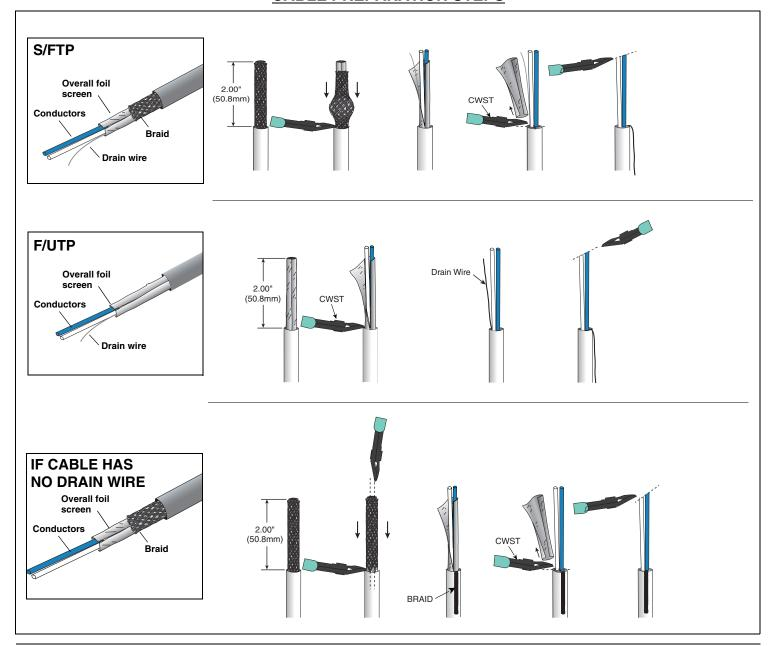
Single Pair Ethernet[™] Shielded Connector

Part Number: SP-1LSA22BL

© Panduit Corp. 2020 INSTALLATION INSTRUCTIONS PN650

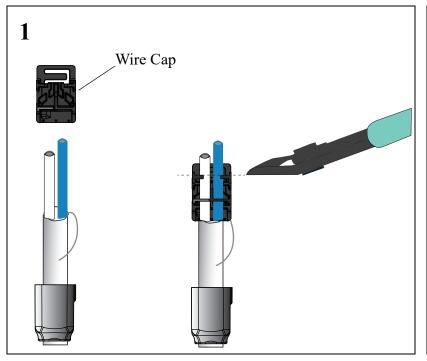


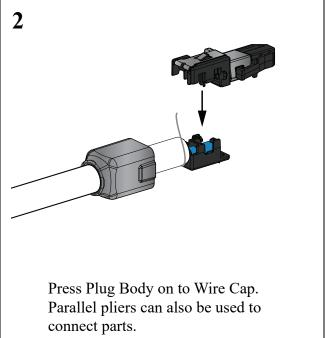
CABLE PREPARATION STEPS

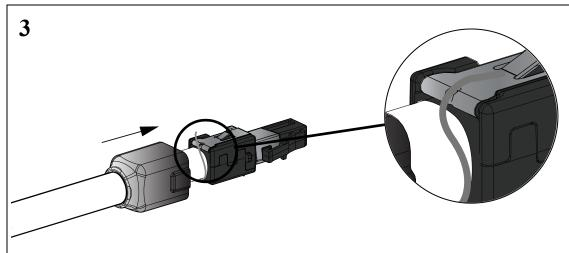


For Technical Support: www.panduit.com/resources/install_maintain.asp

TERMINATION STEPS

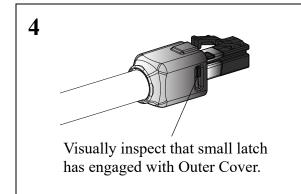


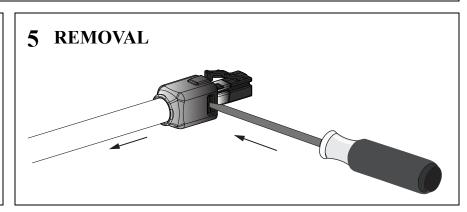




Place drain wire in groove of Shield wrap prior to sliding Outer Cover over wire cap assembly.

Note: If no drain wire is present in the cable, use the braid for shield continuity.





For Instructions in Local Languages and Technical Support:

www.panduit.com/resources/install_maintain.asp



E-mail: techsupport@panduit.com Phone: 866-405-6654